# Effects of radial flows of gas and galactic fountains on the chemical evolution of galaxies

## Emanuele Spitoni<sup>1</sup>

Francesca Matteucci<sup>12</sup> Simone Recchi<sup>3</sup> Monica Marcon-Uchida<sup>4</sup> Alessandro Mott<sup>1</sup>

<sup>1</sup> Department of Physics, University of Trieste, Italy
<sup>2</sup> INAF, Osservatorio Astronomico di Trieste, Italy
<sup>3</sup> Institute of Astronomy, Vienna University, Austria
<sup>4</sup> Núcleo de Astrofísica Teórica, Universidade Cruzeiro do Sul, São Paulo, Brazil

"Chemical evolution in the Universe: the next 30 years" Castiglione della Pescaia, Italy, September 17<sup>th</sup>, 2013



#### Galactic fountains

- The Milky Way: Spitoni et al. (2008)
- M31: Spitoni et al. (2013)
- The Galactic fountain delay model for the MW
- Galactic fountain delay model results: Spitoni et al. (2009)

### Radial flows of gas

- The chemical evolution models with the radial inflow of gas
- The MW one infall model: Spitoni & Matteucci (2011)
- The MW two infall model: Mott et al. (2013)
- The Results for M31: Spitoni et al. (2013)





#### Galactic fountains

- The Milky Way: Spitoni et al. (2008)
- M31: Spitoni et al. (2013)
- The Galactic fountain delay model for the MW
- Galactic fountain delay model results: Spitoni et al. (2009)

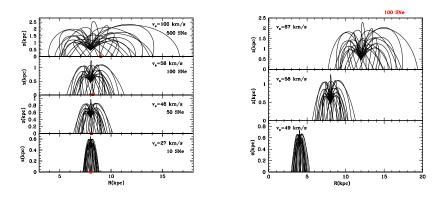
### 2 Radial flows of gas

- The chemical evolution models with the radial inflow of gas
- The MW one infall model: Spitoni & Matteucci (2011)
- The MW two infall model: Mott et al. (2013)
- The Results for M31: Spitoni et al. (2013)

## 3 Summary

The Milky Way: Spitoni et al. (2008)

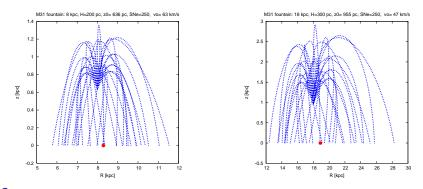
# The Milky Way: H=140 pc



- The clouds are preferentially thrown outwards, but their final average landing coordinates differ by 1 kpc at most from the throwing coordinate.
- The most realistic number of massive stars in OB associations in our Galaxy is about 100 de Zeeuw et al. (1999)

#### M31: Spitoni et al. (2013)

# M31: 8 kpc (H=200 pc), 18 kpc (H=300 pc)



- 8 kpc: The superbubble is already fragmented in clouds when its top reaches z = 636 pc this phase lasts 11.7 Myr. The average landing coordinate is 8.29 kpc (only ΔR=0.29 kpc). The average orbit time is 42.7 Myr.
- 18 kpc: The superbubble is already fragmented in clouds when its top reaches z = 955 pc (~ 3H). This phase lasts 22.9 Myr. The average landing coordinate is 18.89 kpc (only ΔR=0.89 kpc). The average orbit time is 147.1 Myr.

The Galactic fountain delay model for the MW

## The prescriptions of the model of Spitoni et al. (2009)

- We applied the delay on the two infall model of François et al (2004) (an updated versione of Chiappini et al. 2001)
- We considered the delay only for massive stars  $M > 8M_{\odot}$ .
- We computed this effect only on thin disk stars (e. g. only for stars born after the halo-thick disk transition) because the "break out" event, necessary for a galactic fountain, requires that the OB associations sit on a plane stratified disk where the density decreases along the z-axys.
- Time delay: 0.1, 0.2, 0.5, 1.0 Gyr (... a delay of 1.0 Gyr can be obtained in case of a OB association composed by 10<sup>4</sup> SNe).

Outline

Galactic fountains

Radial flows of gas

The Galactic fountain delay model for the MW

# The delay produced by Galactic fountain in the MW (Spitoni et al. 2008)

$$< t_{total}> = t_{\it final} + < t_{\it orbit}>$$

The average time $< t_{total} > [Myr].$				
	4 kpc	8 kpc	12 kpc	
10 SNe	43	53	75	
50 SNe	36	54	87	
100 SNe	36	57	96	
500 SNe	38	75	133	

C 8 4

The maximum  $t_{total}$  as a function of the galactocentric distance.

	4 kpc	8 kpc	12 kpc
Maximum delay	48 Myr	114 Myr	245 Myr

The Galactic fountain delay model for the MW

# The chemical evolution equation + time delay from galactic fountains

$$\dot{G}_i(r,t) = -\psi(r,t)X_i(r,t)$$

$$+ \int_{M_L}^{M_{Bm}} \psi(r, t - \tau_m) \mathsf{Q}_{mi}(t - \tau_m) \phi(m) dm$$

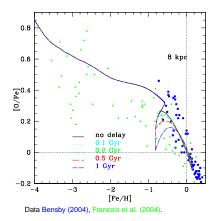
$$+A_{Ja}\int_{M_{Bm}}^{M_{BM}} \phi(M_B) \cdot \left[\int_{\mu'm}^{0.5} f(\mu)\psi(r,t-\tau_{m2})Q_{mi}^{SNJa}(t-\tau_{m2})d\mu\right] dM_B$$

$$+(1-A_{Ia})\int_{M_{Bm}}^{M_{BM}}\psi(r,t-\tau_m-\Delta t_1)Q_{mi}(t-\tau_m-\Delta t_1)\phi(m)dm$$

$$+\int_{M_{BM}}^{M_{U}}\psi(r,t-\tau_{m}-\Delta t_{1})Q_{mi}(t-\tau_{m}-\Delta t_{1}))\phi(m)dm$$

 $+X_{A_i}B(r,t)$ 

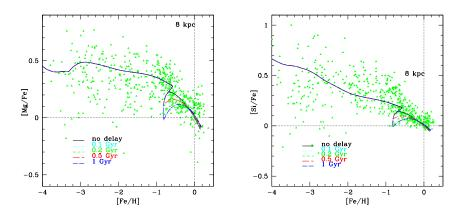
Galactic fountain delay model results: Spitoni et al. (2009)



- The main feature of the galactic fountain is an enhancement of the drop in the [O/Fe] ratio. The galactic fountain delay has the effect of increasing the period during which there is no pollution from type II SNe.
- Type Ia SNe are not affected by the delay
- The maximum possible delay must be lower than 1.0 Gyr

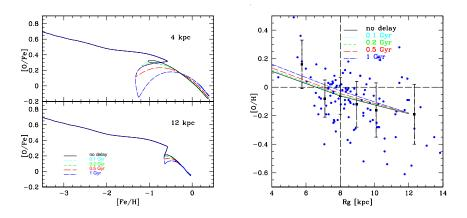
Summary

#### Galactic fountain delay model results: Spitoni et al. (2009)



 The effect of the galactic fountain depends on the considered element. Si, which is also produced by type Ia SNe in a non negligible amount, shows a smaller drop of the [Si/Fe] quantity compared to O and Mg.

#### Galactic fountain delay model results: Spitoni et al. (2009)



- The effect depends on the galactocentric distance.
- The time delay produced by a galactic fountain has a negligible effect on the abundance gradient in the Galaxy disk

### Galactic fountains

- The Milky Way: Spitoni et al. (2008)
- M31: Spitoni et al. (2013)
- The Galactic fountain delay model for the MW
- Galactic fountain delay model results: Spitoni et al. (2009)

### Radial flows of gas

- The chemical evolution models with the radial inflow of gas
- The MW one infall model: Spitoni & Matteucci (2011)
- The MW two infall model: Mott et al. (2013)
- The Results for M31: Spitoni et al. (2013)



The chemical evolution models with the radial inflow of gas

## The radial inflow as a consequence of the infall

- The majority of chemical evolution models assume that the Galactic disk forms by means of infall of gas and divide the disk into several independent rings without exchange of matter between them
- However, if gas infall is important, the Galactic disk is not adequately described by a simple multi-zone model with separated zones (Mayor & Vigroux 1981). To maintain consistency, radial gas flows have to be taken into account as a dynamical consequence of infall. Lacey & Fall (1985) estimated that the gas inflow velocity is up to a few km s<sup>-1</sup>.

The chemical evolution models with the radial inflow of gas

# The implementation of radial inflows in Spitoni et al. (2011)

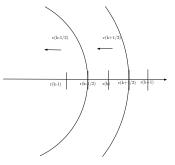
 Radial inflows with a flux F(r), contribute to altering the gas surface density in the k-th shell in according to (Portinari & Chiosi 2000)

$$\left[\frac{d\sigma_{gk}}{dt}\right]_{rf} = -\frac{1}{\pi \left(r_{k+\frac{1}{2}}^2 - r_{k-\frac{1}{2}}^2\right)} \left[F(r_{k+\frac{1}{2}}) - F(r_{k-\frac{1}{2}})\right]$$

where the gas flows can be written as:

$$F(r_{k+\frac{1}{2}}) = 2\pi r_{k+\frac{1}{2}} v_{k+\frac{1}{2}} \left[\sigma_{g(k+1)}\right],$$

$$F(r_{k-\frac{1}{2}}) = 2\pi r_{k-\frac{1}{2}} v_{k-\frac{1}{2}} \left[\sigma_{g(k)}\right].$$



The chemical evolution models with the radial inflow of gas

We find that:

$$\left(r_{k+\frac{1}{2}}^2 - r_{k-\frac{1}{2}}^2\right) = \frac{r_{k+1} - r_{k-1}}{2} \left(r_k + \frac{r_{k-1} + r_{k+1}}{2}\right).$$

Recalling that  $G_i(r, t) = [\sigma_g(r, t)X_i(r, t)]/\sigma_A(r)$ , we obtain the radial flow term to be added into the chemical evolution equation:

$$\left[\frac{d}{dt}G_i(r_k,t)\right]_{rf} = -\beta_k G_i(r_k,t) + \gamma_k G_i(r_{k+1},t),$$

where  $\beta_k$  and  $\gamma_k$  are, respectively:

$$\beta_{k} = -\frac{2}{r_{k} + \frac{r_{k-1} + r_{k+1}}{2}} \times \left[ v_{k-\frac{1}{2}} \frac{r_{k-1} + r_{k}}{r_{k+1} - r_{k-1}} \right]$$
$$\gamma_{k} = -\frac{2}{r_{k} + \frac{r_{k-1} + r_{k+1}}{2}} \times \left[ v_{k+\frac{1}{2}} \frac{r_{k} + r_{k+1}}{r_{k+1} - r_{k-1}} \right] \frac{\sigma_{A(k+1)}}{\sigma_{Ak}}$$

and  $\sigma_{A(k+1)}$  and  $\sigma_{Ak}$  are the actual density profile at the radius  $r_{k+1}$  and  $r_k$ , respectively.

Outline

Galactic fountains

Radial flows of gas

Summary

The chemical evolution models with the radial inflow of gas

### The chemical evolution equation + radial flows

$$\dot{G}_i(r,t) = -\psi(r,t)X_i(r,t)$$

$$+ \int_{M_L}^{M_{Bm}} \psi(r, t - \tau_m) Q_{mi}(t - \tau_m) \phi(m) dm$$

$$+A_{Ja}\int_{M_{Bm}}^{M_{BM}} \phi(M_B) \cdot \left[\int_{\mu m}^{0.5} f(\mu)\psi(r,t-\tau_{m2})Q_{mi}^{SNJa}(t-\tau_{m2})d\mu\right] dM_B$$

$$+(1-A_{Ia})\int_{M_{Bm}}^{M_{BM}}\psi(r,t-\tau_m)\mathsf{Q}_{mi}(t-\tau_m)\phi(m)dm$$

$$+ \int_{M_{BM}}^{M_U} \psi(r,t-\tau_m) \mathsf{Q}_{mi}(t-\tau_m) \phi(m) dm$$

 $+X_{A_{i}}B(r,t)$  $+\left[\frac{d}{dt}G_{i}(r,t)\right]_{rf}$ 

The MW one infall model: Spitoni & Matteucci (2011)

#### The models we report here from Spitoni & Matteucci (2011)

Models	Infall type	τ <sub>d</sub>	Threshold	Radial inflow	
S1I	1 infall	1.033 R (kpc) -1.27 Gyr	no	/	
S1IT4	1 infall	1.033 R (kpc) -1.27 Gyr	4 M <sub>☉</sub> pc <sup>-2</sup>	/	
S1IT7	1 infall	1.033 R (kpc) -1.27 Gyr	$7 M_{\odot} pc^{-2}$	/	
R1I1	1 infall	1.033 R (kpc) -1.27 Gyr	no	- 1 km s <sup>-1</sup>	
R1IL	1 infall	1.033 R (kpc) -1.27 Gyr	no	linear inflow	

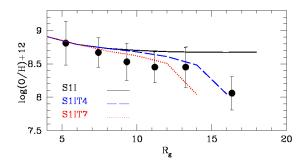
#### Observational data

 For the Galactic abundance gradient of oxygen, we use the following set of data: Deharveng et al. (2000), Esteban et al. (2005), Rudolph et al. (2006), who analyzed the Galactic HII regions; Costa et al. (2004) who studied planetary nebulae (PNe). Outline

Galactic fountains

Radial flows of gas

## The "static" 1 infall model results Spitoni & Matteucci (2011)



- Even if we consider a model with an inside-out formation the gradient obtained with a one-infall model without a threshold is too flat.
- The slope for galactocentric distances between 4 and 14 kpc can be reproduced if we consider the model with a threshold in the SF. However, since the surface gas mass density in the outer parts of the disk is too small, there is no SF in this region, hence neither metal production nor chemical evolution.

Outline

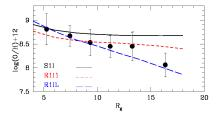
Galactic fountains

Radial flows of gas

Summary

The MW one infall model: Spitoni & Matteucci (2011)

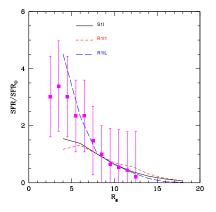
## The 1 infall model with a "linear" radial inflow



 With the model RI1TL, we are able to fit quite well the data of HII regions and PNe assuming a linearly increasing flow velocity toward the outer regions given by:

 $v_R = (R_g/4) - 1.$ 

 Velocities span the range between 0 and 3.8 km/s (in accordance with the results of Schönrich & Binney 2009).



Data taken by Rana (1991)

The MW two infall model: Mott et al. (2013)

## The Best model R-D of Mott et al. 2013

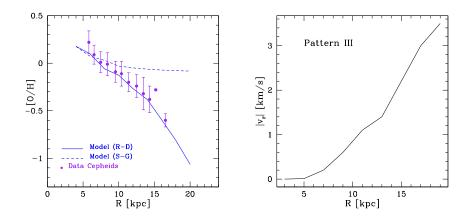
Model	Threshold [M <sub>☉</sub> pc <sup>-2</sup> ]	τ <sub>d</sub> (I-O) [Gyr]	σ <sub>h</sub> (r) [M <sub>☉</sub> pc <sup>−2</sup> ]	SFE v [Gyr <sup>-1</sup> ]	Radial inflow
S-G	1	1.033 R (kpc) -1.27 Gyr	17 if R≤ 8 kpc 0.01 if R≥ 10	1	/
R-D	/	1.033 R (kpc) -1.27 Gyr	$17 \text{ if } R {\leq} 8 \text{ kpc} \\ 0.01 \text{ if } R {\geq} 10$	1	pattern III

#### Observational data

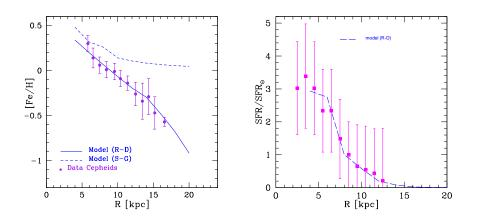
 The data set we used are those presented by Luck & Lambert (2011) which contain a spectroscopic investigation of 238 Cepheids in the northern sky in the Galactocentric distance range 5-17 kpc. Outline

Radial flows of gas

#### The MW two infall model: Mott et al. (2013)



#### The MW two infall model: Mott et al. (2013)

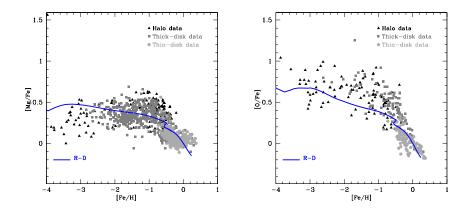


Data taken by Rana (1991)

Summary

The MW two infall model: Mott et al. (2013)

# The R-D model for the solar neighborhood: Spitoni & Matteucci (2013, in prep.)

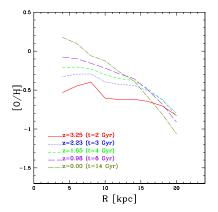


Data taken by Micali et al. (2013)

#### The MW two infall model: Mott et al. (2013)

# The high redshift inversion of the abundance gradient: Mott et al. (2013)

- Cresci et al. (2010) observed abundance gradient inversion fo oxygen at z=3
- R-D model shows this inversion.
- Curir et al. (2012) imposed the high redshift inversion in the abundance gradients to explain the thick disk rotation-metallicity correlation for the MW.



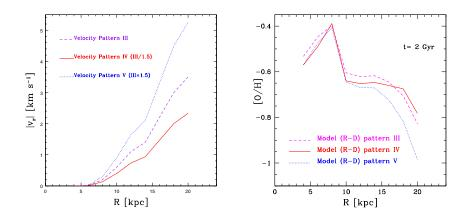
The MW two infall model: Mott et al. (2013)

# The high-redshift inversion with a time dependent radial inflow

- We checked the robustness of our results for the (R-D) model concerning the inversion of gradient at redshift z=3, considering a time-dependent velocity pattern consistent with the pattern III, and with the work of Bilitewski & Schoenrich (2012).
- We assume for this test the extreme case where the pattern III is the present day law,
- For the model (R-D) we assume that the pattern at the early times up to 2 Gyr follows this equation:

$$v_r(t \le 2 \text{ Gyr}) = 1.5 \times v_r(patternIII).$$
 (1)

#### The MW two infall model: Mott et al. (2013)



The Results for M31: Spitoni et al. (2013)

# The One infall model for M31

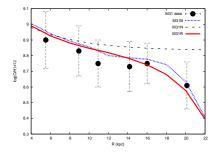
#### The models considered in Spitoni et al. (2013)

Models	τ <sub>d</sub>	ν	Threshold	Radial inflow
M31B Marcon-Uchida et al. (2010)	0.62 R (kpc) +1.62 Gyr	24/R-1.5 Gyr <sup>-1</sup>	$5 \ M_{\odot} pc^{-2}$	no
M31N	0.62 R (kpc) +1.62 Gyr	2 Gyr <sup>-1</sup>	no	no
M31R	0.62 R (kpc) +1.62 Gyr	$2  \mathrm{Gyr}^{-1}$	no	yes, variable speed

#### Observational data

 For the Galactic abundance gradient of oxygen, we use the following set of data: Galarza et al. (1999), Trundle et al. (2002), Blair et al. (1982), and Dennefeld & Kunth (1981) who analyzed the Galactic HII regions.

#### The Results for M31: Spitoni et al. (2013)



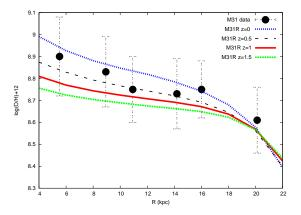
- M31N fails to reproduce the gradient in the outer M31 regions.
- The radial inflow velocity pattern requested to reproduce the data follows this linear relation:

 $|v_r| = 0.05R + 0.45$ ,

• The range of velocities spans the range between 0.64 and 1.55 km/s.

#### The Results for M31: Spitoni et al. (2013)

## The evolution in redshift for the M31R gradient



• For for the model M31R the abundance gradient steepens in time, in accordance with the Chiappini et al. (2001) model.

#### Galactic fountains

- The Milky Way: Spitoni et al. (2008)
- M31: Spitoni et al. (2013)
- The Galactic fountain delay model for the MW
- Galactic fountain delay model results: Spitoni et al. (2009)

#### Radial flows of gas

- The chemical evolution models with the radial inflow of gas
- The MW one infall model: Spitoni & Matteucci (2011)
- The MW two infall model: Mott et al. (2013)
- The Results for M31: Spitoni et al. (2013)



## Summary

- We showed that in the solar neighbourhood the delay produced by a galactic fountain has a negligible effect on the chemical evolution of all elements we studied.
- The time delay produced by a galactic fountain originated by an OB association has a negligible effect on the abundance gradients in the Galaxy disk.
- For the one infall models the radial flow velocity that is most consistent with the data varies linearly with the Galactocentric distance and spans a range between 0 and 3.8 km/s for the MW and 0.65 1.55 km/s for M31 (no threshold, with inside-out, and constant SF efficiency 1 Gyr<sup>-1</sup> for MW, and 2 Gyr<sup>-1</sup> for M31).
- The best two-infall model R-D for the MW is able to fit the observation data using a variable but non linear velocity pattern for the gas inflow. The range of velocities spans between 0 and 3.5 km/s.
- In the best two infall model R-D we have the presence of the inversion of gradient at redshift z=3, confirmed from the observations of Cresci et al. (2010).
- With a time dependent velocity radial inflow, the inversion of the abundance gradient at early times is preserved.